

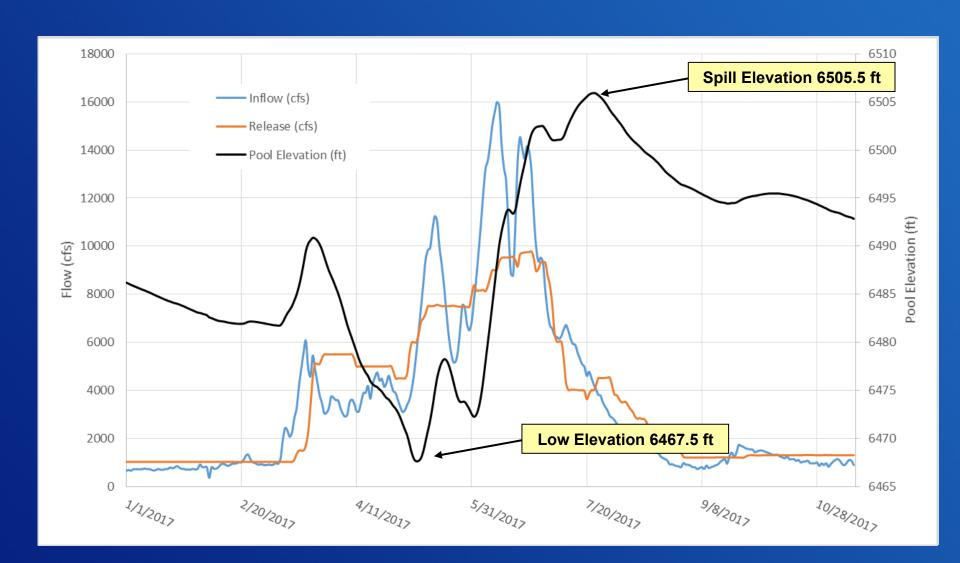
Fontenelle Operations Review

Jed Parker, P.E.
Upper Colorado Region

Presentation Overview

- o Operations
 - o Review of 2017 operations
 - Current status
 - o Planned 2018 Operations
- o Forecast related issues
 - Low elevation runoff
 - Streamflow forecast

2017 Review of Operations



Fontenelle Reservoir Current Status

| CI. | + - 400 ~ - | |
|--------|---------------------------------------|---|
| | torage | • |
| \sim | · · · · · · · · · · · · · · · · · · · | |

| Live capacity | 345,000 | AF |
|------------------------|------------|----|
| Capacity on 11/15/2017 | 245,000 | AF |
| | (71% full) | |

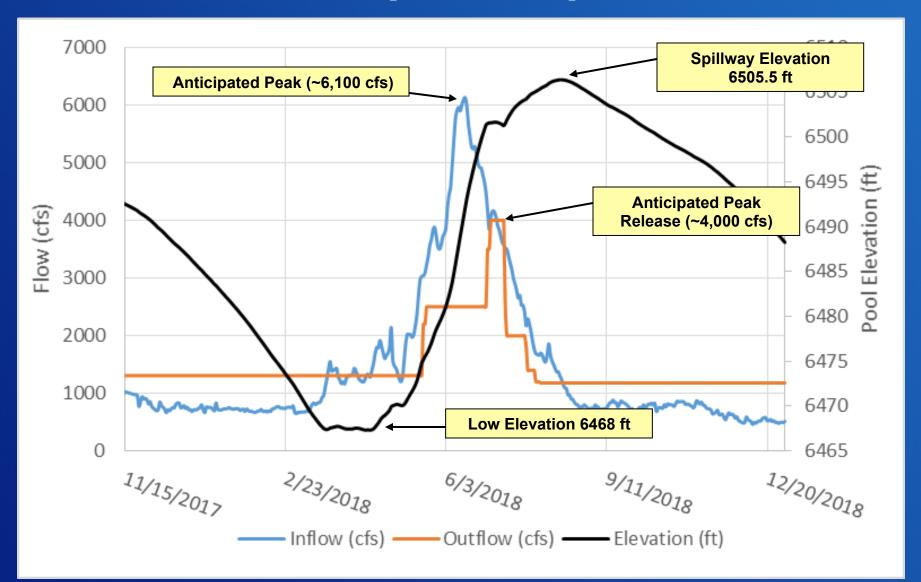
Pool elevation

| Reservoir elev. (Min) | 6468.00 | feet |
|-------------------------|---------|------|
| Elevation on 11/15/2017 | 6492.50 | feet |
| Elevation above (Min) | 24.50 | feet |

Inflow and release

| Average inflow | 1,000 | cfs |
|-----------------|-------|-----|
| Average release | 1,300 | cfs |

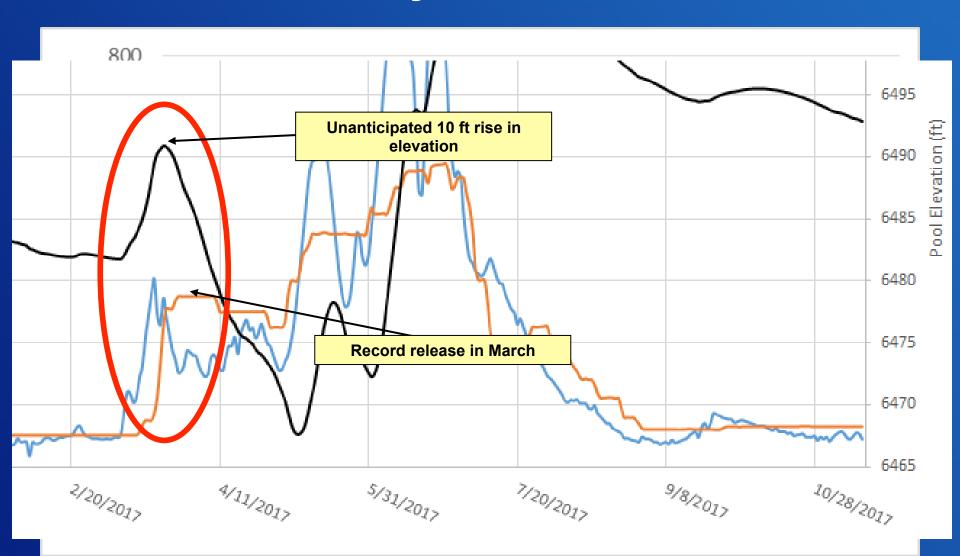
2018 Anticipated Operations



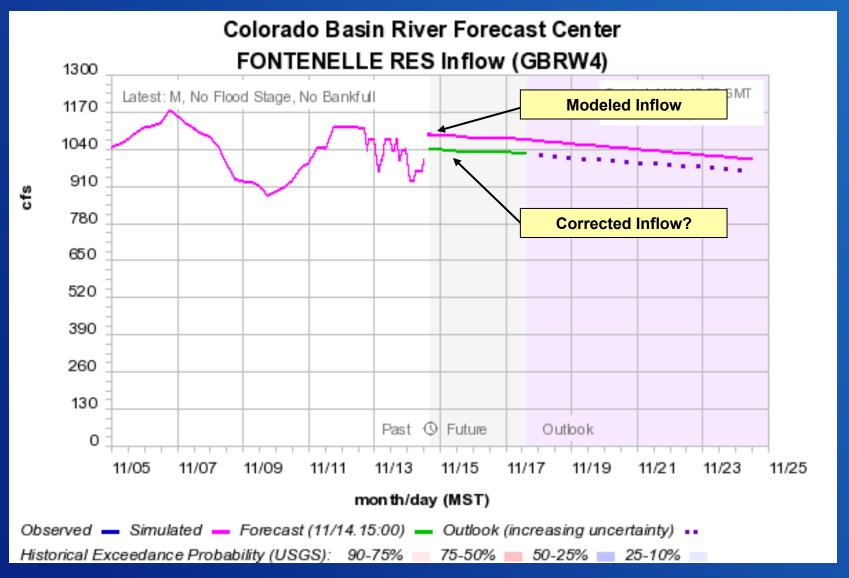
Presentation Overview

- o Operations
 - o Review of 2017 operations
 - Current status
 - Planned 2018 Operations
- o Forecast related issues
 - Low elevation runoff
 - Streamflow forecast

2017 Monthly Inflow Forecasts



Streamflow Forecast



Review

- Record snowpack above Fontenelle in WY 2017
 - o April-July runoff of 1,719 KAF
 - o Previous record April-July runoff of 1,680 KAF
- o Peak release of 9,700 cfs
 - o High elevation of 6506 ft, low elevation of 6467 ft
- Areas for improvement
 - Incorporating low-elevation snow into runoff forecasts
 - Increasing accuracy of streamflow predictions

Colorado River Forecasting Service Fall 2017 Meeting November 16, 2017

Fontenelle Operations Review

Questions / Comments?

Jed Parker, P.E. jparker@usbr.gov 801-524-3816

https://www.usbr.gov/uc/water/crsp/cs/ftd.html